

22 January 2025

Dear Parent/Carer,

KS5 Parents/Carers Evening Thursday 30 January 2025, 4.15 - 7.00pm

This important evening is scheduled in-person on Thursday 30 January 2025. See more information below.

Aims of the Evening

- Give you an opportunity to meet our teaching staff.
- Help students recognise the gaps in their knowledge and understanding.
- Allow subject staff to give students advice as to how they can improve, following their December and January examinations, and consider the work that has been completed in the Autumn Term.

How the Evening Will Run

- We expect students to be present (in Sixth Form dress code) with parents/carers.
- Appointments will last for seven minutes with each subject teacher. Timeslots may be less than seven minutes for subjects with larger numbers of students.
- Appointments are made through a remote system. To login, please visit the link in the
 emailed letter and select your appointments. The login will require you to enter basic
 details about yourself and your child to access the site.
- Bookings for appointments will be open from 4.00pm on Wednesday 22 January to 1.00pm on Thursday 30 January and are essentially made on a first-come, first-served basis for timeslots.
- You will find a guide on how to login and how to make appointments on the next page of this letter.

If you have any issues with accessing the site or making appointments, please let us know by emailing kravindrakumar@isleworthsyon.org. We look forward to meeting you and would like to thank you for your continued support.

Yours faithfully,

Mr J Doyle

Assistant Headteacher - Sixth Form Leader

VAT No: GB 129 5193 01

Parents' Guide for Booking Appointments



Step 1: Login

Fill out the details on the page then click the *Log In* button.

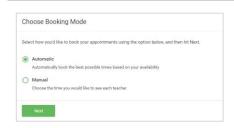
A confirmation of your appointments will be sent to the email address you provide.



Step 2: Select Parents' Evening

Click on the date you wish to book.

Unable to make all of the dates listed? Click I'm unable to attend.



Step 3: Select Booking Mode

Choose *Automatic* if you'd like the system to suggest the shortest possible appointment schedule based on the times you're available to attend. To pick the times to book with each teacher, choose *Manual*. Then press *Next*.

We recommend choosing the automatic booking mode when browsing on a mobile device.



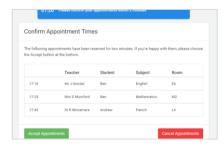
Step 4: Select Availability

Drag the sliders at the top of the screen to indicate the earliest and latest you can attend.



Step 5: Choose Teachers

Select the teachers you'd like to book appointments with. A green tick indicates they're selected. To de-select, click on their name.



Step 6: Book Appointments (Automatic)

If you chose the automatic booking mode, you'll see provisional appointments which are held for 2 minutes. To keep them, choose Accept at the bottom left.

If it wasn't possible to book every selected teacher during the times you are able to attend, you can either adjust the teachers you wish to meet with and try again, or switch to manual booking mode.

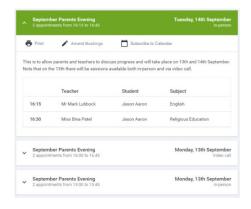


Step 7: Book Appointments

Click any of the green cells to make an appointment. Blue cells signify where you already have an appointment. Grey cells are unavailable.

To change an appointment, delete the original by hovering over the blue box and clicking *Delete*. Then choose an alternate time.

Once you're finished booking all appointments, at the top of the page in the alert box, press *click here* to finish the booking process.



Step 8: Finished

All your bookings now appear on the My Bookings page. An email confirmation has been sent and you can also print appointments by pressing *Print*. Click *Subscribe to Calendar* to add these and any future bookings to your calendar.

To change your appointments, click on Amend Bookings.